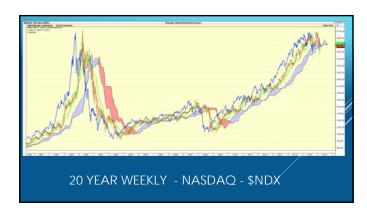
AAII Silicon Valley Chapter	
► March 2016	
Rìchard S Farkas CMT Financial Advisor	
Raymond James Financial Services	
51 E Campbell Ave #109 Campbell, CA 95008	
408-371-0500 www.sgis-inc.com	
www.sgs-mc.com	
THROUGH THE LOOKING GLASS	
Disclaimers about Risk	
Discialmers about Risk	
THE OPINIONS OF RICHARD FARKAS ARE NOT INCESSABILLY THOSE OF RAYMOND JAMES. THE INFORMATION CONTAINED IN THIS REPORT DOES NOT PURPORT TO BE A COMPLETE DESCRIPTION OF THE SECURITES MARKETS. OR DEVELOPMENTS REFERRED TO IN THIS	
MATERIAL EXPRESSIONS OF OPINION ARE AS OF THIS DATE AND ARE SUBJECT TO CHANGE	
WITHOUT NOTICE. PAST PERFORMANCE MAY NOT BE INDICATIVE OF FUTURE RESULTS. INVESTING INVOLVES RISK AND INVESTORS MAY INCUR A PROFIT OR A LOSS. EVERY	
INVESTORS SILIATION IS UNIQUE AND YOU SHOULD CONSIDER YOUR INVESTMENT GOALS. RISK TOLERANCE AND IMME HORIZON BEFORE MARKING ANY INVESTMENT REPORT TO MARKING ANY AN INVESTMENT RECISION PLEASE CONSULT WITH YOUR FRANCAULA ADVISION ARE JOINTY HE YOU'S AN INVESTMENT RECISION PLEASE CONSULT WITH YOUR FRANCAULA ADVISION ARE JOINTY HAT IS CEMERALLY CONSIDERED REPRESENTANTLY OF THE U.S. STOCK MARKET, ONE CANNOT INVEST DIRECTLY IN AN INDEX. HE NASDAD COMPOSITES AN LINHAMAN, IS INDEX OF SECLIMIES TRADED ON THE HANDAD SYSTEM THE DOWN SOME SHOULD SHE AVERAGE (DUA), COMMONEY KNOWN AS THE DOWN FAM INDEX REPRESENTED STOCK OF COMPANIES MAINTAINED AND REVIEWED BY THE EDDIVES OF THE WAY LIFE FORWARD.	
INDIVIDUAL SITUATION. THE S&P 500 IS AN UNMANAGED INDEX OF 500 WIDELY HELD STOCKED THAT IS GENERALLY CONDIDERED REPRESENTATIVE OF THE U.S. STOCK MARKET, ONE CANNOT INDEED DIPTORY IN AN INDEX. THE MASS HOCK MARKET, ONE CANNOT INDEED DIPTORY IN AN INDEX. THE MASS HOCK CONDISENTS IN AN UNMANAGED.	
UNDEX OF SECURIES TRADED ON THE NASUAD CONFIDER IS AN UNWARRANGED INDEX OF SECURIES TRADED ON THE NASDAD SYSTEM. THE DOW JONES INDUSTED AVERAGE (DJA), COMMONLY KNOWN AS "THE DOW" IS AN INDEX REPRESENTING 37 STOCK	
OF COMPÂNIS MANITAINED AND REVIEWED BY THE EDITIONS OF THE WALL MITTER TOWN JONES TRANSPORTATION AVERAGE IS A PRICE-WEIGHTED AVERAGE OF 20 TRANSPORTATION STOCKS TRADED IN THE UNITED STATES AND IS THE MYST WIDELY	
RECOGNIZED GAUGE OF THE AMERICAN TRANSPORTATION SECTION	
CLOUD CHART BACICC	
CLOUD CHART BASICS	
► Components	
► Price	
 9 Day MPMA - Turning Line 26 Day MPMA - Standard Line 	
► Price pushed BACK 26 Bars – Lagging Line	
► CLOUD ► SPAN A -	
► SPAN A - ► SPAN B -	





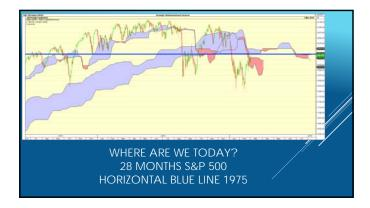








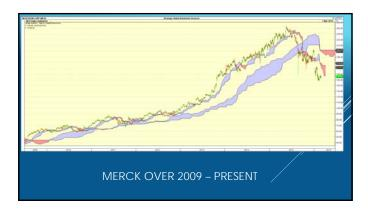












APPLE 2006- PRESENT	
APPLE 2006 - PRESENT	

RESOURCES;

UPDATA CHARTING SOFTWARE - UK
CLOUD CHART - DAVID LINTON
DEFINITIVE GUIDE TO PNF CHARTING JEREMY DU PLESSIS
HEIKIN ASHI - DAN VALCU
TA OF FINANCIAL MARKETS - MURPHY

RICHARD FARKAS CMT

RAYMOND JAMES FINANCIAL SERVICES
51 E CAMPBELL AVE #109
CAMPBELL, CA 95008
408-371-0500
RICHARD.FARKAS@RAYMONDJAMES.COM

THANK YOU
Q & A